ESCON Play Detector



The ESCON PD2600 hydraulic play detector is designed to check quickly and efficiently most steering and suspension components. It enables a technician quickly to detect play and wear in the wheel guiding and steering parts of passenger cars and light trucks. A used car often shows wear and tear in ball joints, bushings, fixations, pivot points, link bolts and shock absorber mountings. Most worn or damaged components can be identified before they pose problems.

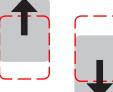
> The PD2600 model consists of a hydraulic power unit, a control lamp (cable connected or wireless (RF)) a brake aid and two platforms, one for the left wheel and one for the right wheel. The platform height is only 60 mm. The surface mount model SM can be mounted on the floor or on a suitable lift with runways, e.g. a 4-post lift. The flush mount model FM can be installed on both sides of an inspection pit or can be integrated in a suitable 4-post lift.

Each platform is actuated by two hydraulic cylinders. Four models are available in both a SM and FM version; the PD2610, PD2615, PD2620 and PD2630. The model number determines the possible movements of the platforms as well as the type of control lamp supplied. Floor frames for the FM models are optional but recommended. The play in the components is visually checked with the control lamp. Pressing a key on the control lamp causes a movement in the indicated direction. The platform stops when the button is released.



Movements platforms PD2610 & PD2615

FRONT/REAR movement



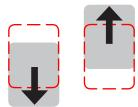














PD2615-PD2630 lamp (RF)

Brake aid

LEFT/RIGHT movement



RIGHT/LEFT movement

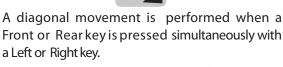


Movements platforms PD2620 & PD2630

All movements PD2610 & PD2615 +

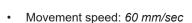
- € Anti-fase movements
- € Automatic mode
- € Independent movement left/right platform





Specifications

- Operation: Electro-hydraulic
- Maximum axle load/wheel load: 3 ton / 1,5 ton
- Maximum working pressure: 175 bar
- Maximum horizontal force/plate: 8 kN



- Cable length: 6,5 m (PD2610, PD2620)
- Dimensions platforms SM: 740 x 580 x 60 mm (L x W x H)
- Dimensions platforms FM: 690 x 700 x 60 mm (L x W x H)
- Motor: 1,5 kW, 3PH+N+E 400V / 50Hz



Technical specifications are subject to changes without notice.

Longitudinal/transversal movement: 50 mm



Altus-Escon-Company B.V.

The Netherlands

Drachmeweg 26 NL-2153PA Nieuw-Vennep

Certified: ISO 9001

PD2610 lamp

- www.escon-test.com
- **** +31 (0)88 258 37 00

